

Meaningful Innovation.

**WEEE Number: 80133970** 

# **INSTRUCTION MANUAL**

LED WATERPROOF FITTINGS (MILKY COVER) WITH SENSOR





# **TECHNICAL DATA**

MODEL	WATTS	LUMENS	CRI	DF	BEAM ANGLE	DIMENSION	INPUT POWER	L1	MAX CONNECTABLE UNITS
VT-120136S	36W	4320LM	≥80	≥0.9	120°	1200x72x78mm	AC: 200-240V, 50/60Hz	830±40mm	10 UNITS
VT-150148S	48W	5760LM	≥80	≥0.9	120°	1500x72x78mm	AC: 200-240V, 50/60Hz	1090±40mm	8 UNITS

# SENSOR TECHNICAL DATA:

SKU 6622	Switching capacity	Input Voltage	Stand-by power	Detection Area			Microwave frequency	Hold Time	Motion Detection	Microwave power	Mounting height	Detection range
6622	Max,100W	AC:220- 240V, 50/60Hz	≤0.5W	50%/ 100%	-25°C~+60°C	30Lux/ Disable	5.8GHz ±75MHz	5s/1min/ 3min/ 10min	0.5~1.5m/s	<0.3mW	2.5-4m/8.2-13.12ft (Ceiling Mounted)	ø4-10m/13.12- 32.8ft (Ceiling Mounted)

# **INTRODUCTION & WARRANTY**

Thank you for selecting and buying V-TAC product. V-TAC will serve you the best. Please read these instructions carefully before starting the installation and keep this manual handy for future reference. If you have any another query, please contact our dealer or local vendor from whom you have purchased the product. They are trained and ready to serve you at the best. The warranty is valid for 3 years from the date of purchase. The warranty does not apply to damage caused by incorrect installation or abnormal wear and tear. The company gives no warranty against damage to any surface due to incorrect removal and installation of the product. The products are suitable for 10-12 Hours Daily operation. Usage of product for 24 Hours a day would void the warranty. This product is warranted for manufacturing defects only.

# WARNING!

1. Please make sure to turn off the power before starting the installation.

2. Installation must be performed by a qualified electrician.

3. The light source of this luminaire is not replaceable, when the light source reaches its end of life the whole luminaire should be replaced.

4. If the external flexible cable or cord of this luminaire is damaged, it shall be exclusively replaced by the manufacturer or his service agent or a similar qualified person in order to avoid a hazard.



This marking indicates that this product should not be disposed



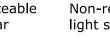




of with other household wastes.

Non-replaceable control gear







PRO



MULTI-LANGUAGE MANUAL QR CODE

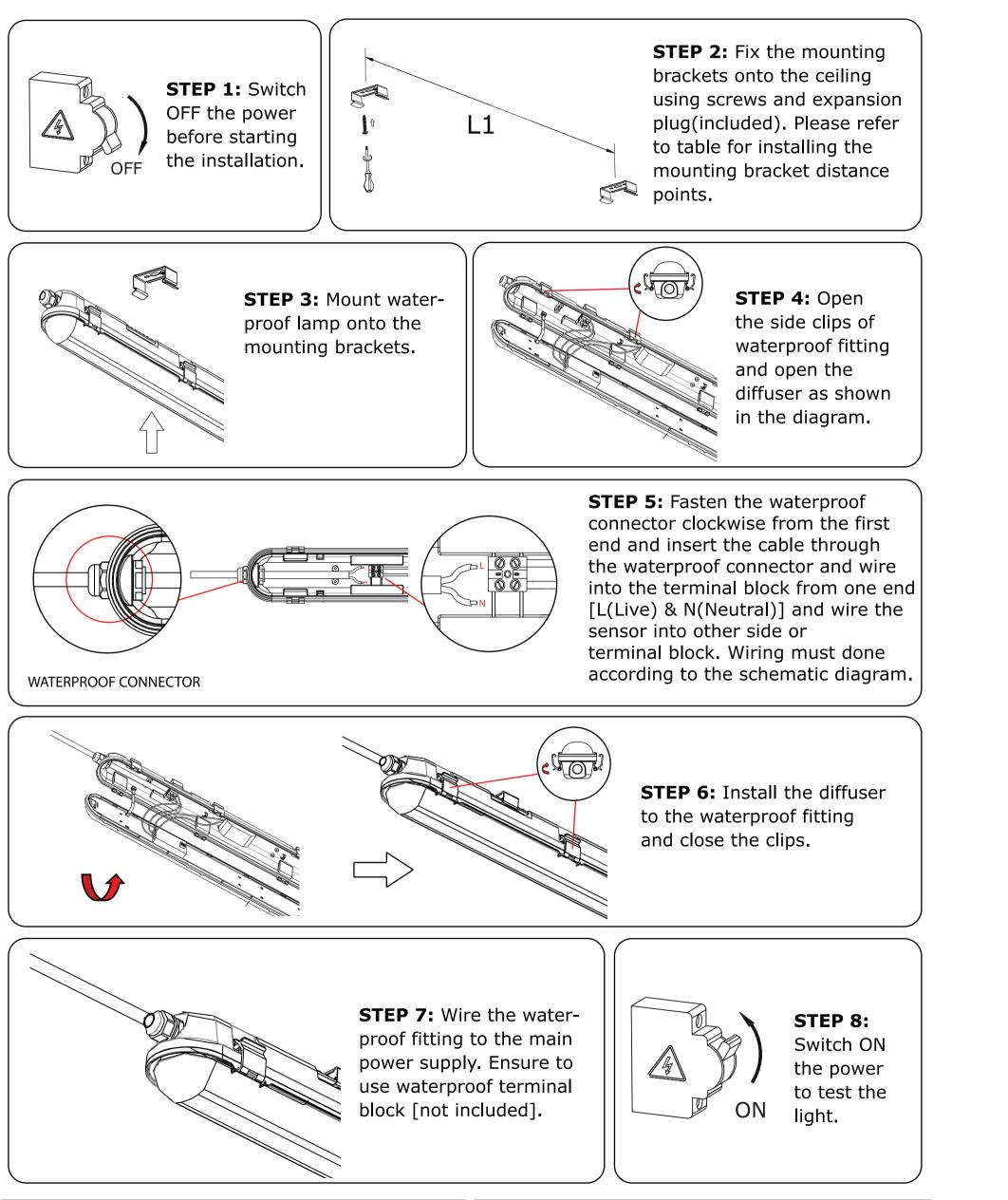
Please scan the QR code to access the manual in multiple languages.





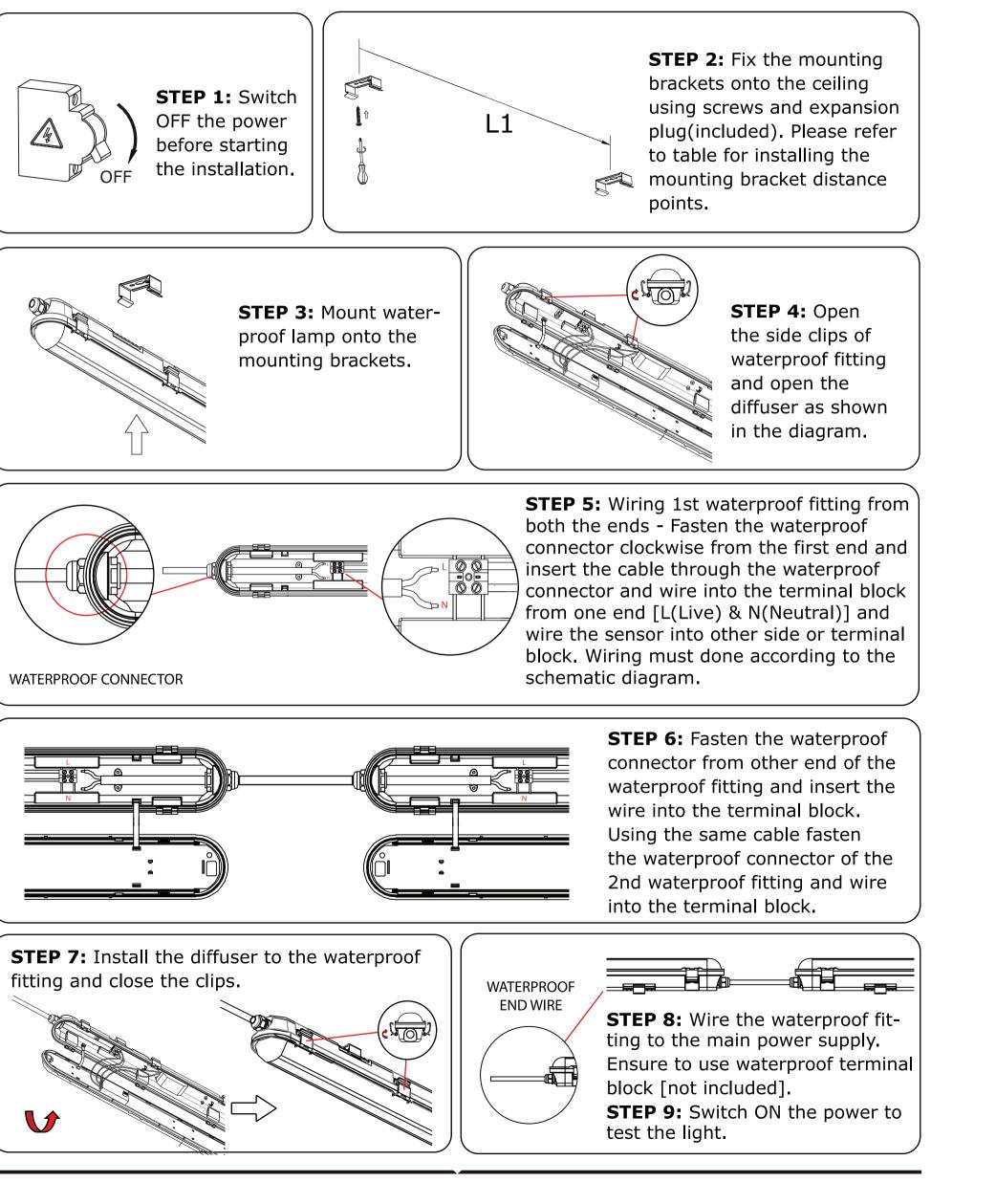


# SINGLE UNIT INSTALLATION INSTRUCTIONS



Note: Please refer to the model number and max linkable units which can be linked together. Based on the max linkable units select the max waterproof fittings which you would like to connect.

# MULTIPLE (LINKABLE) UNITS INSTALLATION INSTRUCTIONS



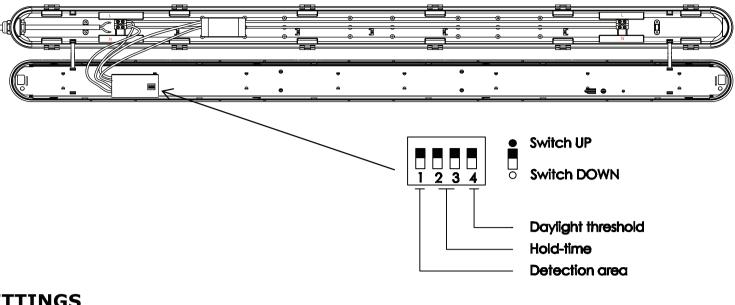
### SENSOR SETTINGS

1	
	100%
0	50%

# **DETECTION AREA**

strong sensitvity.

# SENSOR CONFIGURATION





In this area, movement will be detected and able to trigger the sensor. 100% detection area is also known as the

O 1min	0		
• 3min		0	
O 10mir	0	0	

HOLD-TIME

• • 5s

The period of light keeping 100% brightness after moving objects leave the detection area.

### **DAYLIGHT THRESHOLD**

4

Disable

O 30lux

Definition of the ambient brightness; only when the ambient brightness is lower than the preset specific lux amount, the sensor will work; when it's preset as "disable", the sensor works everytime it detects motion regardless the ambient brightness.



IN CASE OF ANY QUERY/ISSUE WITH THE PRODUCT, PLEASE REACH OUT TO US AT: SUPPORT@V-TAC.EU FOR MORE PRODUCTS RANGE, INQUIRY PLEASE CONTACT OUR DISTRIBUTOR OR NEAREST DEALERS, V-TAC EUROPE LTD, BULGARIA, PLOVDIV 4000, BUL, LKARAVELOW 9B